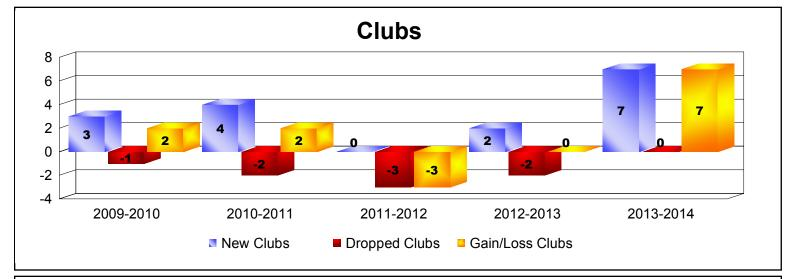
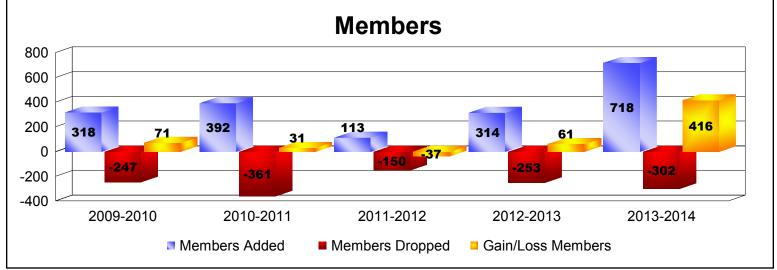
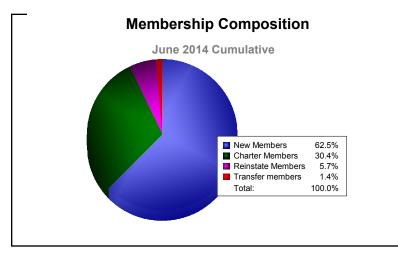
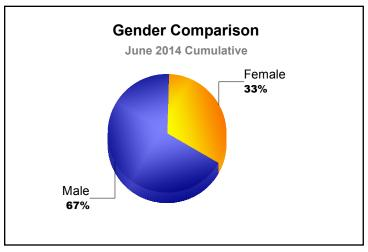
District 404 B1 As of June 2014 Cumulative

Year	New Clubs	Dropped Clubs	Gain/ Loss Clubs	New Members	Charter Members	Reinstate Members	Transfer Members	Total Member Added	Total Members Dropped	Gain/ Loss Members
2009-2010	3	-1	2	214	60	43	1	318	-247	71
2010-2011	4	-2	2	121	82	188	1	392	-361	31
2011-2012	0	-3	-3	101	0	12	0	113	-150	-37
2012-2013	2	-2	0	212	40	60	2	314	-253	61
2013-2014	7	0	7	449	218	41	10	718	-302	416
Average	3	-2	2	219	80	69	3	371	-263	108









MBR0065 Page 1 of 1 9/2/2014 12:31:45PM